## Makerspace Activities

## TIPS FOR ACTIVITIES FOR SCHOOL CLOSURE IN MARCH 2020

#### ANIMAL HABITATS

All students love animals. The older students understand the different habitats on our planet; desert, wetlands, forest, ocean, arctic, grassland, rainy forest/jungle. Ask your child to build a home for an animal that provides food, shelter, space and water.



#### FORT BUILDING

Every age knows how to build a structure using rolled newspaper tubes. Roll 3 pieces of newspaper starting at the corner going diagonally. Placing one piece of tape at the end will prevent it from unfurling. The tighter you roll the tube, the stronger it will be. See below for explanation on how to make tubes.

#### USEFUL BUILDING SUPPLIES

- Egg Cartons
- TP Rolls
- Corks
- Newspapers
- Bottle Caps
- Cereal Boxes
- Paper
- Cans

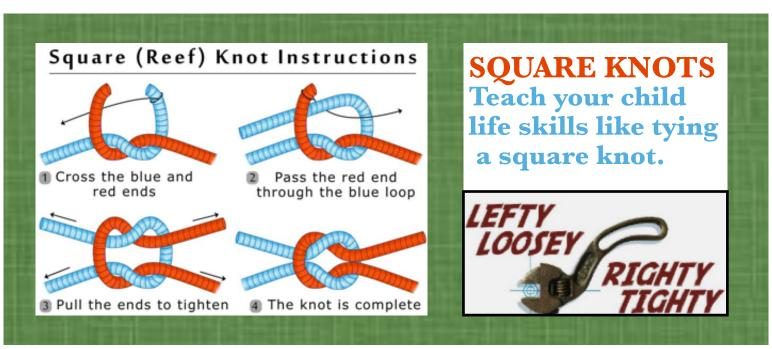


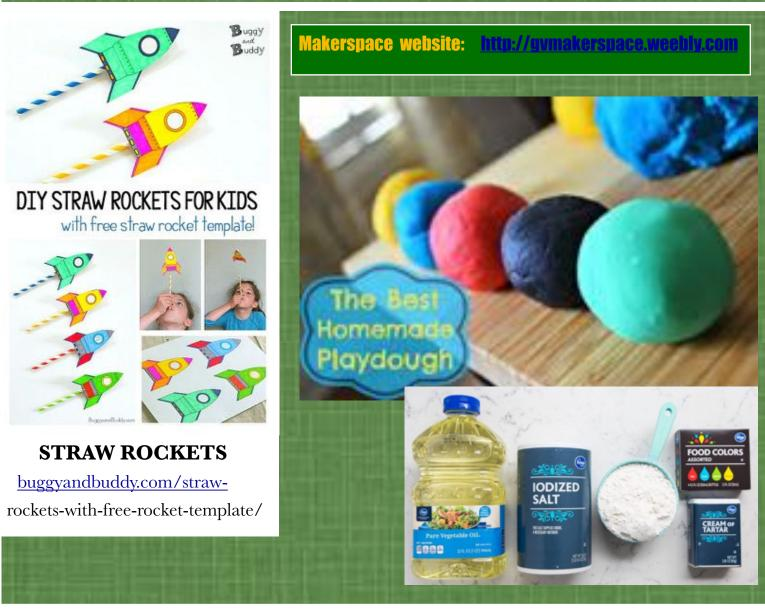
# Makerspace

## TIPS FOR ACTIVITIES FOR SCHOOL CLOSURE IN MARCH 2020









Still need a <u>LAUGH</u> <u>https://www.youtube.com/watch?v=nORRgU8sGdE</u> Hopefully you won't have this much free time!





Just strips of paper can make wonderful things!







## Make instruments from recyclable items.



All Ages

## <u>Musical Instruments</u> <u>Bird Feeders</u>

4th & 5th Graders

## Circuit Lantern







## **CHAIN REACTION for all ages,**

Rube Goldberg,

https://www.youtube.com/ watch?v=863z\_eHGIJw

https://www.youtube.com/
watch?v=xHrYypDKXTc

Ask your child to build a tower or bridge using an attachment technique called the "flange".



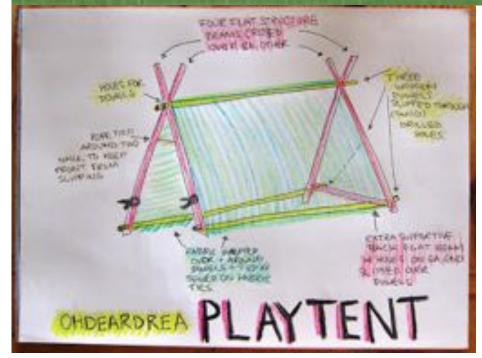




There are never enough FORTS
Try building a
Rocket Fort







Ask your child to design on paper, plan the materials and build like we do in the Makerspace Classroom.



### TIPS FOR MAKING AN AT HOME MAKERSPACE



## NEWSPAPER TUBES



Spread out 2 double pages of the newspaper (1 page works, but is not as strong)



First over a corner



Turn over the smallest fold you can and present it that



Continue to roll and press so lightly as you ner for 15 note. Don't let got Your roll will brown if you do



When you are halfway screen the paper, you can use your palms to make your rolling. fanter. Con't let go whatever you do!





Loop railing well you reach the other nide. Use a small place of laps to alick the last. Find the meaterst point at the ends of the



roff by bending up the ends



limp of the ends at the west point



Attaching...













## RESOURCES for PARENTS to keep students busy making!

PBS https://pbskids.org

Frugal for Fun

https://frugalfun4boys.com/

Design Squad

https://pbskids.org/designsquad

OK Go Sandbox <a href="https://okgosandbox.org/">https://okgosandbox.org/</a>

**Little Bins for Little Hands** 

https://littlebinsforlittlehands.com/stem-activities-vacation-ideas-kids/

The STEM Laboratory <a href="https://thestemlaboratory.com/stem-activities-for-kids/">https://thestemlaboratory.com/stem-activities-for-kids/</a>

Science Bob <a href="https://sciencebob.com/category/experiments/">https://sciencebob.com/category/experiments/</a>

Pinterest Boards <a href="https://www.pinterest.com/cathyhobart/">https://www.pinterest.com/cathyhobart/</a>

**Exploratorium** <a href="https://www.exploratorium.edu/explore/activities">https://www.exploratorium.edu/explore/activities</a>

Grandad <a href="https://www.youtube.com/channel/UCCDUFabVc3g52M0t77JwSBA">https://www.youtube.com/channel/UCCDUFabVc3g52M0t77JwSBA</a>

### Smart toys to purchase;

Monthly packages: <a href="https://www.kiwico.com/tinker">https://www.kiwico.com/tinker</a>

The Best ten Items: <a href="https://www.thespruce.com/best-science-toys-4150533">https://www.thespruce.com/best-science-toys-4150533</a>

Fat Brain Toys: <a href="https://www.fatbraintoys.com">https://www.fatbraintoys.com</a>